# **BIP AutObserver**

Analysis of new car registrations



#### **Executive Summary**

Analysis of new car registrations in Europe & Italy – April 2024



Europe\*

Top Countries by growth of new registrations: 23 countries grew in April 2024 compared to April 2023, the highest rates for Cyprus (+105,4%), Bulgaria (+51,3%) and Romania (+34,6%). Relevant decrease for Iceland (-16,4%) and Finland (-15,7%)

Top 3 Countries by Market Share: Germany 21,0% (+0.3 p.p.), United Kingdom 15,2% (+0,3 p.p.) and France 13,2% (+0,1 p.p.) in April 2024 YTD compared to April 2023 YTD

Brands: among the Top 15 by volume, BMW (+20,1%), Toyota (+16,3%) and Citroen (+12,9%) experienced the highest growth in April 2024 YTD vs April 2023 YTD, while Ford (-15,2%) registered the highest decrease, followed by Audi, Kia and Mercedes

**Premium brands\*\*:** looking at the monthly results, BMW and Mercedes-Benz both reported an increase (+23,2% and +4,9% respectively), while Audi reported a decrease (-5,1%)




North-East monthly results: +4,3%, North-West Areas +2,3%, Center +15,4%, South +13,9% and Islands +16,3%, comparing April 2024 to April 2023

Customer segments: Retail +13,9%, Fleet -8,3% and Business +29,0% comparing April 2024 vs April 2023

Brands: In April 2024, among the Top 15 by volume, Peugeot (-21,9%), Jeep (-16,6%) and Volkswagen (-11,8%) registered the highest decreases, while Citroën (+96,1%), Toyota (+65,2%) and BMW (+22,4%) experienced the greatest increase

Premium brands\*\*: BMW recorded the highest increase both monthly and YTD (+22,4% and +24,5% respectively); Audi decreased monthly (-10,2%) while increased YTD (+6,3%), Mercedes-Benz increased monthly (+12,9%) but showed a YTD decrease (-4,2%)

(\*) EU (27 Countries) + EFTA Countries (Iceland, Norway, Switzerland) + UK



# 01. Europe

Market overview New car registrations by brands

02. Italy

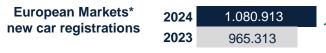
03. New car models launches in Italy

04. Commercial & Industrial Vehicles

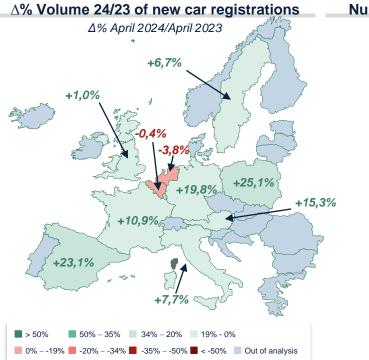
05. News on key industry trends

#### Europe | Market Overview

Top 10 European Markets\* – April 2024







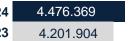
#### Number of EU new car registrations 2024 New car registration April 2024 **Highlights** 243.102 The European market (EU+UK+EFTA) ٠ 146.977 registrations increased from 965.313 in April 2023 to 1.080.913 in April 2024 135.318 (+12,0%)134.274 2 countries in the top 10 by volume ٠ **decreased** in April, in particular: 92.000 Netherlands (-3,8%) 0 **Belgium** (-0,4%) 44.386 0 39.699 28.432 21.977 21.337

(\*) EU (27 Countries) + EFTA Countries (Iceland, Norway, Switzerland) + UK

#### Europe | Market Overview

Top 10 European Markets\* – April 2024 YTD







#### Highlights - ∆% Volume 24/23 & Market Share (MS)

Δ% April 2024/April 2023

+30%	t in the second s				#	Country	MS April 2024 YTD	∆ vs 2023	Sales Volume April 2024 YTD
/ .					1	GER	21,0%	+7,8	937.887
-	<b>-</b> +15,5				2	UK	15,2%	+8,4	679.822
	.7.9	+7,0 6,1 <b>/</b>	+7,8		3	FRA	13,2%	+7,0	591.879
- 0%	+3,7	<b>À</b> #	-		4	ITA	13,1%	+6,1	586.294
	+2,0	+8,4		5	spa 🔹	7,5%	+7,8	336.726	
	10%		20%	Market Share	6	POL	4,1%	+15,5	183.082
	-2,5 +2,3			YTD	7	BEL	3,9%	+2,0	174.839
					8	NET	2,9%	+2,3	130.442
-	+6,1	+7,0			9	AUT	1,9%	+3,7	84.600
-30%					10	SWE	1,8%	-2,5	81.799



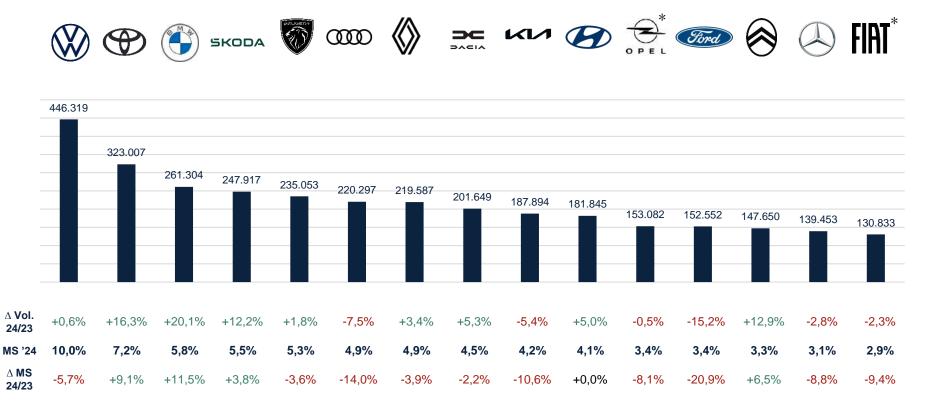
6,5%

- 23 countries out of 31 increased in April 2024 compared to the same period in 2023, with most significant results for Bulgaria (+47,9%), Cyprus (+26,0%), Malta (+16,6%), Poland (+15,5%). 8 countries out of 31 decreased, the highest drop for Iceland (-46,4%)
- In the top 10 for new registrations, relevant YTD growth for Germany, followed by United Kingdom, France, Italy

קול.


(\*) EU (27 Countries) + EFTA Countries (Iceland, Norway, Switzerland) + UK

#### **Europe |** New car registrations by brand Top 15 – April 2024 YTD



512.

(\*) Opel includes Vauxhall and Fiat includes Abarth New Car Registrations



# 01. Europe

# **02.** Italy

Market overview
Market highlights
New car registrations by brand
New car registrations by group
New car registrations by fuel type
New car registrations by segment

# 03. New car models launches in Italy

04. Commercial & Industrial Vehicles

05. News on key industry trends

8

Italian Market - Variation of new car registrations 2024 vs 2023

#### April 2024 Highlights

In April the Italian car market returned to growth after a slowdown in March, +7,5% with 135.353 new cars registered compared to 125.884 in April 2023. The first four months of the year experienced a +6,1%, with 586.665 registrations vs 552.941 recorded in the last year same period. EVs continued to experience a negative result (-23,5% April 2024 vs April 2023), losing 2,3 p.p. in terms of Market Share, surely led by the continuous postponement of new government incentives.

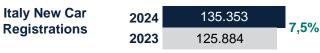
Among the other fuel types, CNG registered the highest increase (+26,6%), followed by Petrol (+19,6%) and HEVs (+15,3%).

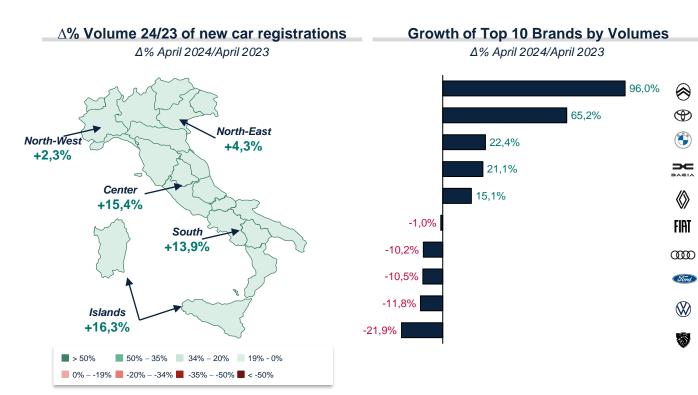
On a YTD perspective, **Retail** and **Business** registered an increase, **8,4%** and **14,1%** respectively. **Fleet** segment, instead, recorded a **-1,1%**, mainly driven by **LTR (-15%)**.

Focusing on Customer Segments' Market Share, the **Retail** segment gained **+1,2 p.p.**, still having the highest share (**54,6% MS**); also the **Business** segment gained **+1,0 p.p.** (**15% MS**), while **Fleet** recorded a decrease over the same period in 2023 (**-2,2 p.p.**, **30,4% M.S.**)



#### Italy | Market Overview Italian Market – April 2024 vs April 2023



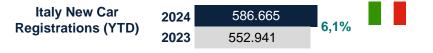


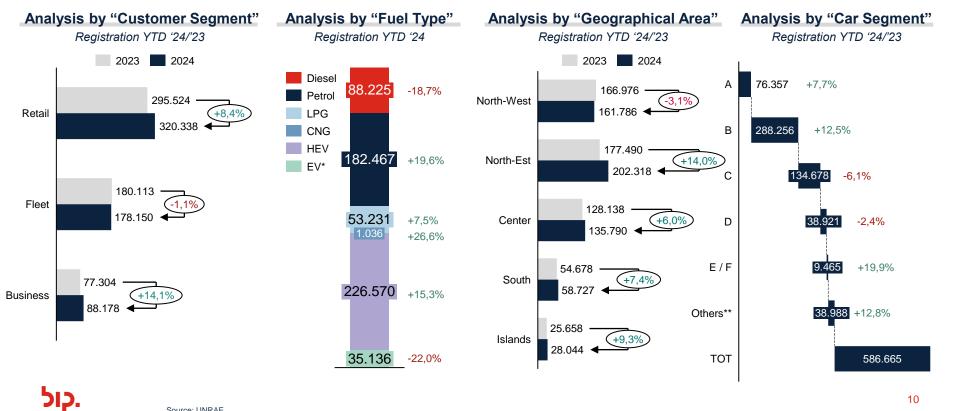
# Highlights

- In April 2024, the Italian Market recorded a positive result of +7,5% compared to April 2023, reversing the negative trend showed in March 2024 (-3,7%)
- Positive month for Citroen, with +96,0% growth, a significant increase over last month (-5,8%) and Toyota with an increase of +65,2%. Fiat, Ford and Peugeot confirmed a decline in the top 10 by volumes like previous month
- In this month all regions registered an increase, the highest one for Islands and Center, +16,3% and +15,4% respectively, differently from last month that registered -3,1%, -7,4% respectively

כוכ

#### Italy | Market Overview Italian Market – April 2024 YTD vs April 2023 YTD

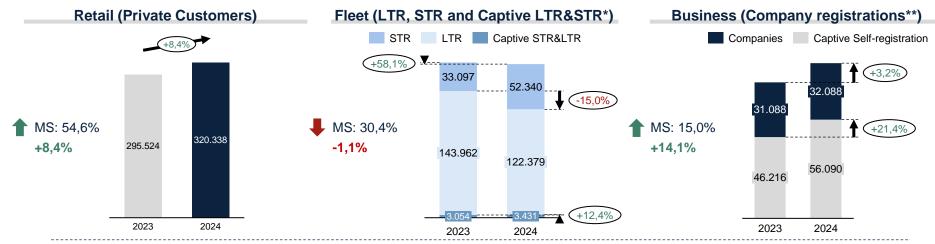




#### Source: UNRAE

(\*) EV: Electric Vehicle (Hybrid and Electric); CNG: Compressed Natural Gas (Methane and Ethanol) (\*\*) Others: Station wagon, MPV, Sportive

# Italy | Market HighlightsItaly New Car<br/>Registrations (YTD)2024586.665Italian Market – Distribution channels – April 2024 YTD vs April 2023 YTD2023552.941



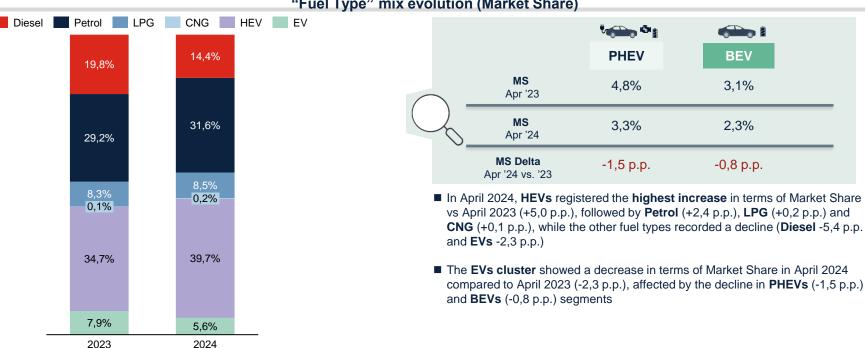
- Compared to April 2023 YTD, in April 2024 the Retail segment increased by +8,4% (or 24.814 additional units sold) and gained Market Share, +1,2 p.p. (54,6% in April 2024 vs. 53,4% in April 2023 YTD)
- The fleet segment registered a negative result in April 2024 YTD (-1,1% compared to April 2023 YTD). In terms of Market Share, the fleet segment confirmed the decrease experienced in March (-1,2 p.p.), registering a -2,2 p.p. over the same period in 2023, mainly driven by LTR (-5,1 p.p., 20,9% in April 2024 YTD vs 26,0%)
- The Business segment in April 2024 YTD increased in new registrations (+14,1% vs April 2023 YTD), as well as in terms of MS (+1,0 p.p.), driven by Captive Selfregistrations (+1,1 p.p.), while Companies registered a decrease (-0,1 p.p.)

Market Share YTD increase / decrease April 2024 / April 2023 (YTD)

△% Volume April 2024 / April 2023 (YTD)

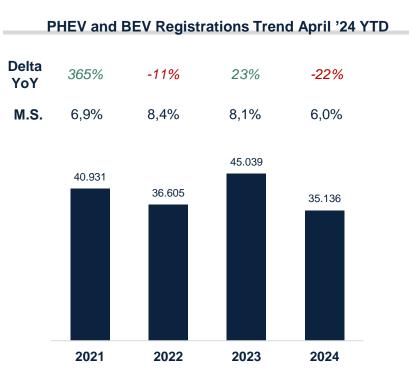
in April 2023 YTD)

#### **Italy** | *Market Highlights* Italian Market – April 2024 vs April 2023



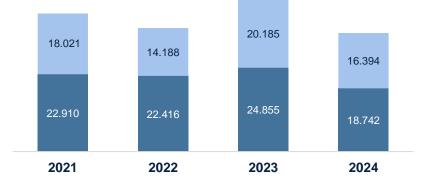
#### "Fuel Type" mix evolution (Market Share)

#### **Italy** | *New car registrations by fuel type* New car registrations of Hybrid vs Pure Electric vehicles



# PHEV\* and BEV\*\* Vehicles Trend April '24 YTD PHEV BEV CAGR\*\*\*\* -6,5% -6,5% -3,1% PHEV and BEV showed a -22% compared to 2023; also, their MS decreased by 2,1 p.p. The current level of PHEV and BEV in Italy is far below expectations and behind the shares recorded in the main European countries (on average for the top 10 European Countries by volume, 25,5% MS, +6,3% growth 2024 vs 2023)

 $\mathbf{v}$ 



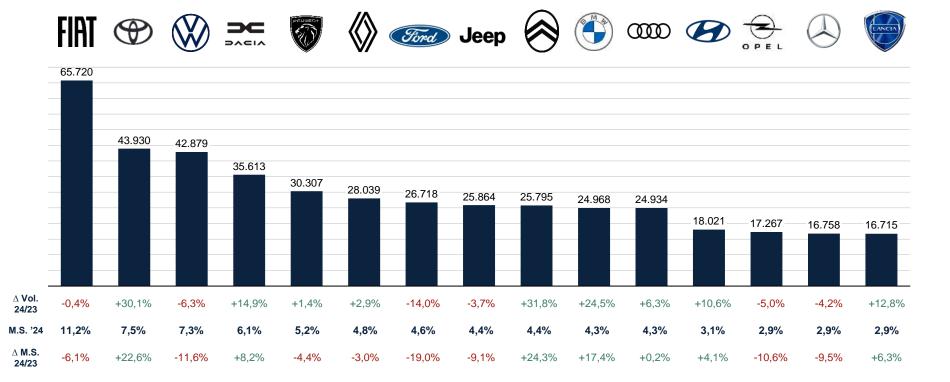
קול.

#### Source: UNRAE

(\*) PHEV = Plug-in Hybrid Electric Vehicles; (\*\*) BEV = Pure Electric; (\*\*\*) Related to the time frame 2021-2024

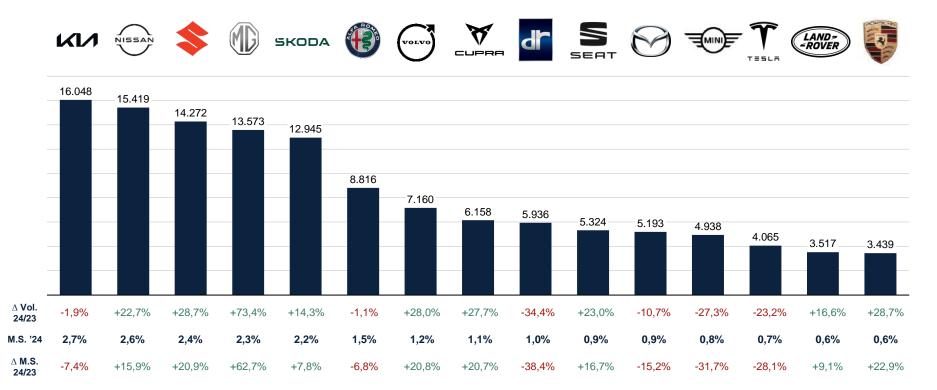
#### Italy | New car registrations by brand

New car registrations by brand – April 2024 YTD (1/3)



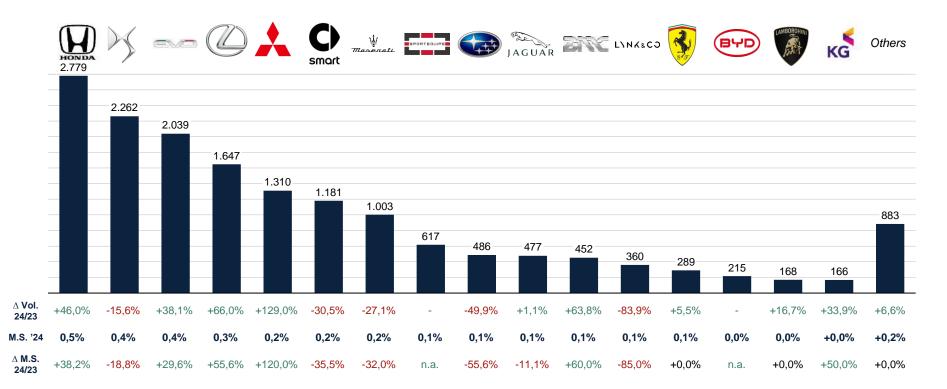
#### Italy | New car registrations by brand

New car registrations by brand – April 2024 YTD (2/3)



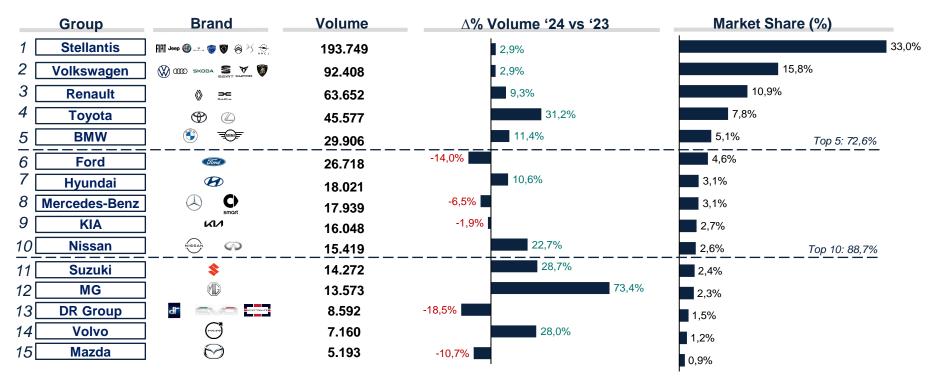
#### Italy | New car registrations by brand

New car registrations by brand – April 2024 YTD (3/3)

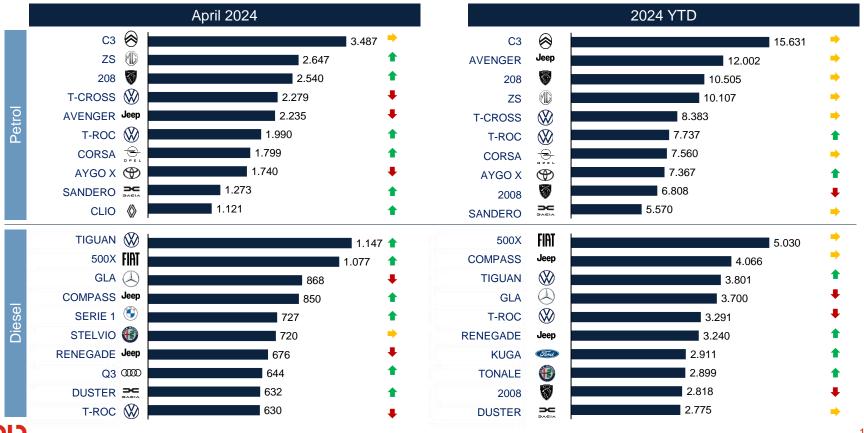


#### Italy | New car registrations by group

New car registrations by group – Top 15 – April 2024 YTD

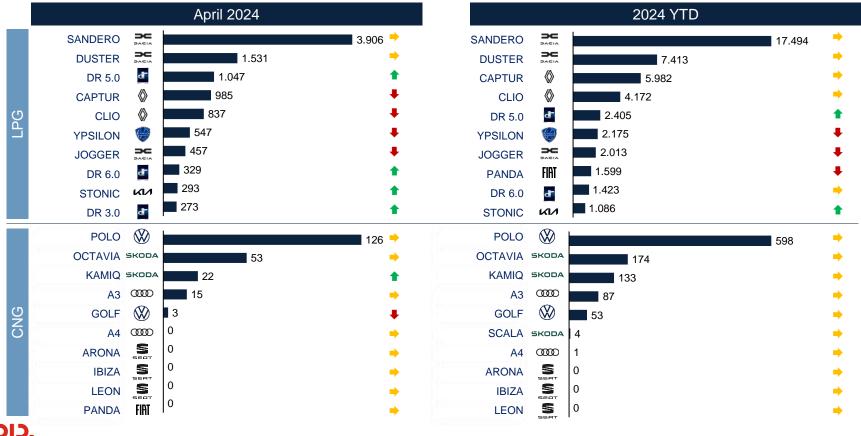


New car registrations by fuel type - Top 10 - Petrol and Diesel

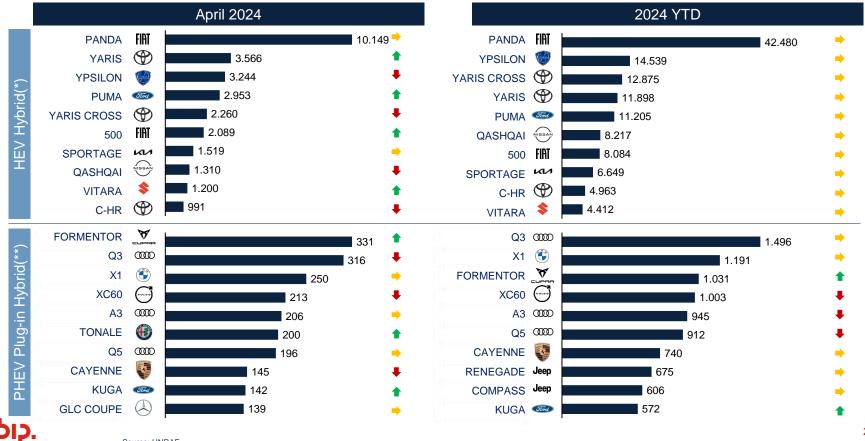


Ranking variation compared to previous period

New car registrations by fuel type - Top 10 - LPG and CNG




New car registrations by fuel type – Top 10 – Hybrid (HEV and PHEV)



Source: UNRAE

New car registrations by fuel type – Top 10 – Pure Electric (BEV)

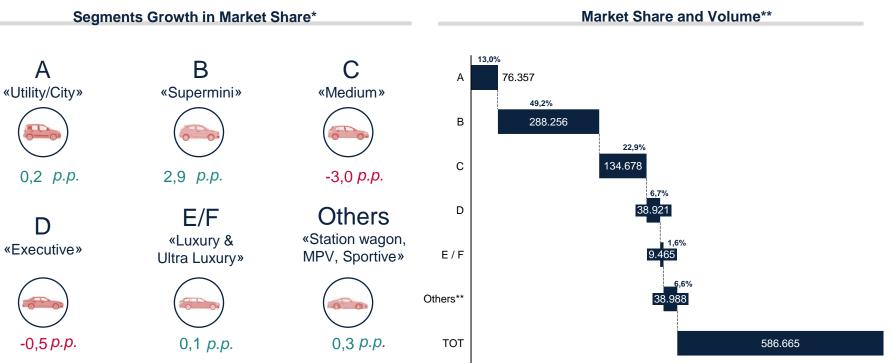


Source: UNRAE (\*) Battery Electric Vehicle (BEV)



#### **Italy** | New car registrations by segment

Overview of new car registrations by segment



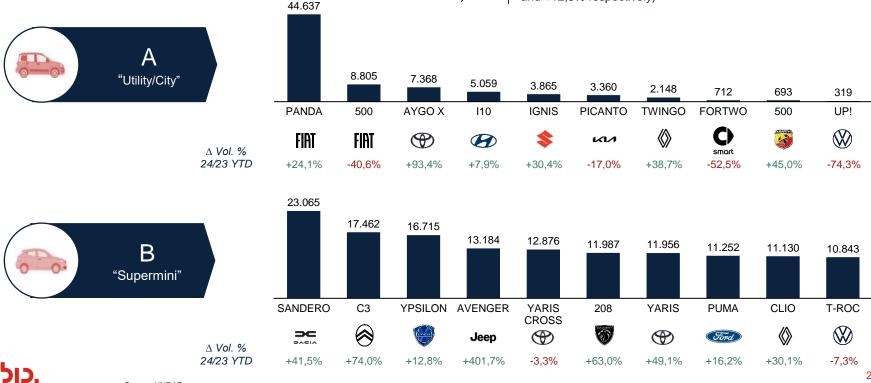
כול.



(\*) Δ% April 2024 YTD / April 2023 YTD; (\*\*) Market Share and Volume April 2024 YTD

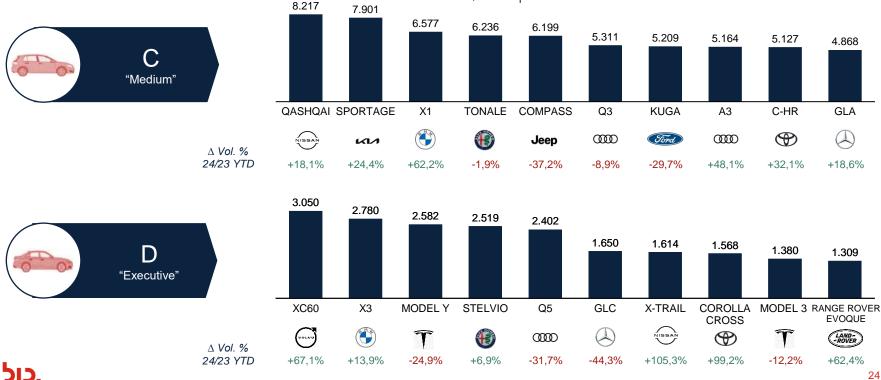
#### **Italy** | New car registrations by segment Segment A and Segment B – Top 10 – April 2024 YTD

On a YTD perspective, in terms of MS, in April 2024 both Segment A and Segment B registered an increase (+0,2 p.p. and +2,9 p.p.) vs April 2023. In terms of new registrations, in April 2024 both Segment A and Segment B increased vs April 2023 (+7,7% and +12,5% respectively)



#### **Italy** | New car registrations by segment Segment C and Segment D – Top 10 – April 2024 YTD

On a YTD perspective, in terms of MS, in April 2024 both Segment C and Segment D registered a decrease (-3,0 p.p. and -0,5 p.p.) vs April 2023. In terms of new registrations, in April 2024 both Segment C and Segment D decreased vs April 2023 (-6,1% and -2,4% respectively)



Source: UNRAE

#### **Italy** | New car registrations by segment Segment E/F and Others – Top 10\* – April 2024 YTD

On a YTD perspective, in terms of **MS**, in April 2024, both **Segment E/F** and **Others** registered an increase (+0.1 p.p. and

Sportive

25

+0,3 p.p.) vs April 2023. In terms of new registrations, in April 2024 both Segment E/F and Others increased vs. April 2023 (+19,9% and +12,8% respectively) 1.154 1.082 891 809 758 E/F 613 500 500 "Luxury & Extra 314 314 Luxury" CAYENNE RANGE ROVER X5 Q8 GLE X6 GLE XC90 SERIE 5 RANGE SPORT COUPE  $(\mathcal{A})$ LAND-ROVER LAND-ROVER  $( \downarrow )$ (\*\*\*\*) ത്ത ∧ Vol. % 24/23 YTD +85.8% +91,5% +39,4% -13.5% +218,5% +33.8% -61,4% +61.3% +113,6% +84,7% 2.964 2.589 793 2.715 2.339 2.662 451 432 Others 1.362 "Station Wagon, MPV, Sportive" SERIE 3 OCTAVIA JOGGER TOURNEO SERIE 2 SERIE 4 Α4 911 MINI COURIER യ്യ C Ford SKODA DACIA  $\Delta$  Vol. % 24/23 YTD +72.9% +70.8% +16.6% -8.1% +233800,0% -17.1% +41.4% -0,2% +6.4%


MPV

Source: UNRAE

כוכ

(\*) For the "Others" Segment, that includes Station Wagon, MPV, Sportive, the top three by type are shown

Station Wagon



### 01. Europe

02. Italy

# **03.** New car models launches in Italy

04. Commercial & Industrial Vehicles

05. News on key industry trends

#### **New Car Models Launches in Italy**

New models launch per brand – Roadmap 2024 (1/3)

	Α		В		С		D			F			н	
			0000		BYD	$\otimes$			ď	$\rightarrow$	<b></b>	FIAT	Ford	
Jan		     	   	     				1		     			Mustang	
Feb		   	   							   				
Mar		   	   	X2, iX2		e-C3		1		   		600 e √ ←		
Apr		   	   					1		     			Kuga 🗸	
Мау		   	Q8, Q4 e-tron		Seal U		Leon	Duster		   	Ferrari F250, Ferrari GT V12			Civic Type R
Jun		   								DS 9				
Jul		     	     	Serie 4/i4				1		     		Panda	Puma	
Aug	Junior	   	   	Х3			Tavascan			     				
Sep		     	Q6 e-tron	M3 e M3 Touring			Terramar	1		   				
Oct		   	   					   						
Nov		   	A6 e-tron A6 Avant e-tron	M5 e M5 Touring				1						
Dec	33 Concept					C3 Aircross								



✓ Launch Concluded Launch Postponed Launch Anticipated



(P)

Commercial Launch of New Model Facelift / Technical Update

#### **New Car Models Launches in Italy**

New models launch per brand – Roadmap 2024 (2/3)

	Н	1		J		ĸ		L		M				
	Ø		JAGUAR		кĞ	ки		O		₩ Maserati	$\bigotimes$			*
Jan	loniq 7			Wrangler	Korando E Motion							   		
Feb										Gran Turismo Folgore		AMG GT, AMG C 63 AMG GLC		
Mar						Sorento			     					
Apr						Picanto			     					
Мау	Ioniq 5, Santa Fe		F-Type ZP				Urus Evo	Ypsilon		Gran Cabrio Folgore	CX-80, MX-30 R-EV		Countryman	ASX
Jun									     			   	Aceman	1
Jul									     				Cooper 3 porte	
Aug									   		MX-5	AMG CLE 63		
Sep	Casper EV								     					
Oct									     			AMG Classe E		
Nov									   					
Dec				Recon					     			EQG		

✓ Launch Concluded ➡Launch Postponed Launch Anticipated

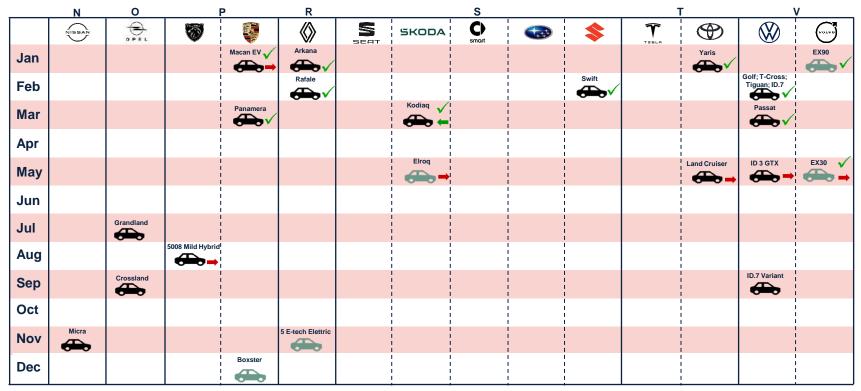


(P)

Commercial Launch of New Model Facelift / Technical Update

#### **New Car Models Launches in Italy**

New models launch per brand – Roadmap 2024 (3/3)




Source: Quattroruote. Motor1

✓ Launch Concluded Launch Postponed Launch Anticipated



Commercial Launch of New Model Facelift / Technical Update



# 01. Europe

02. Italy

# 03. New car models launches in Italy

# **04.** Commercial & Industrial Vehicles

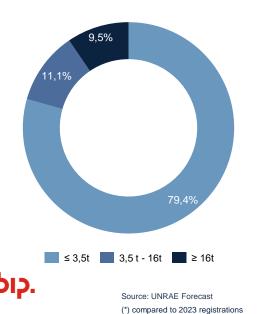
05. News on key industry trends

Italian Market - Commercial and Industrial vehicles Registration 2024 vs 2023 (1/2)

#### **Commercial and Industrial Vehicles Highlights 2024**

In April 2024, the commercial and industrial vehicles Market showed a general growth (+21,0% compared to April 2023) with a total of 20.812 new vehicles. Both commercial and industrial vehicles segments registered a growth, reporting +21,1% for commercial vehicles and +18,7% and +23,1% for light and heavy mass vehicles segments, respectively. On an annual basis, all segments registered increases compared to 2023: commercial vehicles segment (<3,5t) +19,9%, light mass segment (<16t) and heavy mass segment (>16t) +8,9% and +7,9% respectively.

Vehicles YTD distribution by category



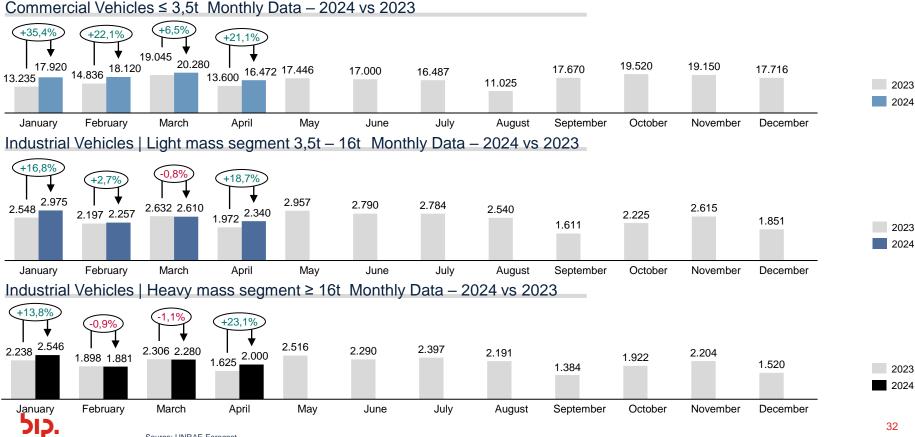
91.681

Total registered vehicles +17,3% compared to 2023 registrations

(78.132)



#### Italian Market - Commercial and Industrial vehicles Registration 2024 vs 2023 (2/2)

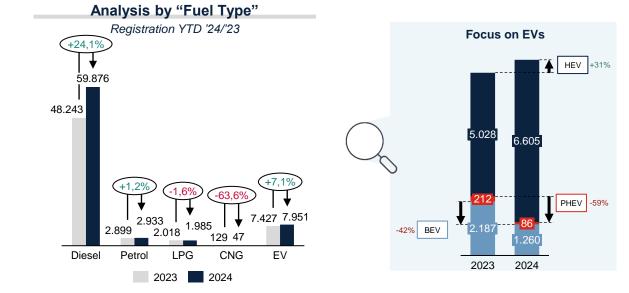


#### Italian Market - Commercial vehicles April 2024 YTD vs April 2023 YTD

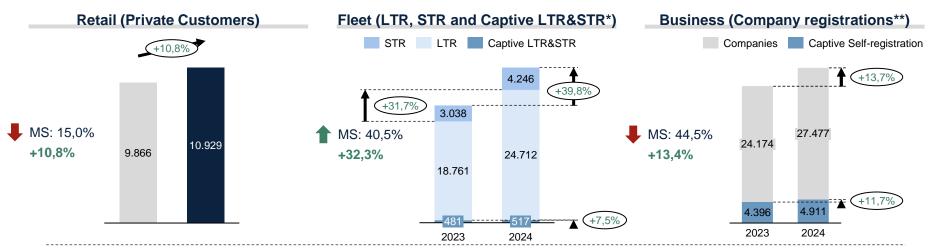
#### **Commercial Vehicles Analysis**

According to a YTD perspective, in April 2024, the **commercial vehicles** increased in new registrations (+19,9%), with a total of **72.792, mainly driven** by **Fleet segment (+32,3%)**. Regarding the fuel type, significant increase for **Diesel (+24,1%)**, **EVs (+7,1%)** and **Petrol (+1,2%)**, while **CNG** and **LPG** registered a **decrease (-63,6%** and **-1,6%**). However, **EVs** growth was only related to **HEVs** increase (+31%), while **PHEVs** and **BEVs** experienced a relevant drop (-59% and -42%, respectively)

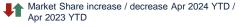




#### Italian Market - Commercial vehicles April 2024 YTD vs April 2023 YTD




- Compared to April 2023, in April 2024, the Retail segment registered an increase in terms of new registrations (+10,8%) but a decrease in terms of Market Share (-1,2 p.p.: 15,0% in 2024 vs. 16,2% in 2023)
- In April 2024, compared to the same period in 2023, increases have been registered for STR (+39,8%), LTR (+31,7%) and Captive LTR&STR (+7,5%). The Market Share increased for STR (5,8% in Apr 2024 vs 5,0% in Apr 2023) and LTR (33,9% in Apr 2024 vs 30,9% in Apr 2023) segments, while decreased for Captive STR&LTR (0,7% in Apr 2024 vs 0,8% in Apr 2023)
- Both Companies and Captive Selfregistrations contributed to the increase shown by Business segment in April 2024, recording +13,7% and +11,7%, respectively



∆% Volume Apr 2024 YTD / Apr 2023 YTD

#### Source: UNRAE Forecast



# 01. Europe

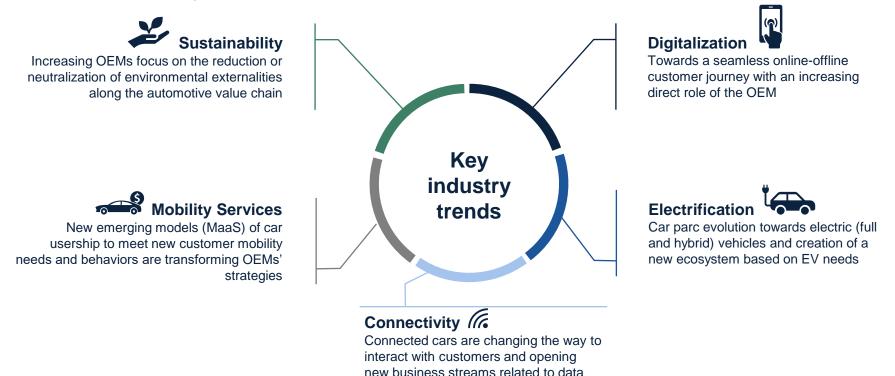
02. Italy

03. New car models launches in Italy

# 04. Commercial & Industrial Vehicles

# **05.** News on key industry trends

5 key trends are expected to push the evolution of the automotive industry. For each one in the following slides there is a selection of main news published from 30/04/2024 to 17/05/2024



utilization

Digitalization

Daimler Truck and Volvo Group intend to form a joint venture for a software-defined vehicle platform to amplify digital transformation To amplify their efforts, both companies have reached a preliminary agreement to establish a JV to develop a common software-defined vehicle platform and dedicated truck operating system, providing the basis for future software-defined commercial vehicles (...)

(?)

https://www.automotiveworld.com/news-releases/daimler-truck-and-volvo-group-intend-to-form-a-joint-venture-for-a-software-defined-vehicle-platform-to-amplify-digital-transformation/



Electrification (1/2)

British Gas and Toyota partner to deliver Toyota HomeCharge Toyota retail customers who order a new electric car or van between 3 April and 1 July 2024 will receive a free charging solution, including the installation of its ABB Terra 3 home charger and associated maintenance service by qualified British Gas engineers (...)

https://www.automotiveworld.com/news-releases/british-gas-and-toyota-partner-to-deliver-toyota-homecharge/

Europe's Stellantis and China's Leapmotor will sell electric cars in Europe from September European carmaker Stellantis on Tuesday said it had formed a joint venture with the Chinese electric vehicle startup Leapmotor that will begin selling EVs in nine European countries later this year (...)

https://apnews.com/article/stellantis-leapmotor-ev-europe-sales-440a33f4cac23ba526e5c86586b9c420



Honda announced the doubling of its investments in the areas of electrification and software to a total sum of around 10 trillion yen (65 billion US dollars) by 2030. Two years ago, Honda had budgeted 5 trillion yen for this (...)

https://www.electrive.com/2024/05/17/7-honda-electric-cars-global/



Electrification (2/2)

EU plans punitive tariffs of up to 30 per cent on electric cars from China The European Union will impose punitive tariffs on electric cars made in China before the summer break. After President Biden raised the US import tariff from 25 to 100 per cent and thus fulfilled one of Donald Trump's demands, the EU is under pressure to act (...)

https://www.electrive.com/2024/05/15/eu-plans-punitive-tariffs-of-up-to-30-per-cent-on-electric-cars-from-china/

VinFast brings Bosch on board as charging partner for Europe VinFast has been preparing the market launch of its electric vehicles in Europe for some time. With this in mind, the company recently appointed the workshop and accessories specialist Mobivia as its service partner for Germany and France (...)

https://www.electrive.com/2024/05/17/vinfast-brings-bosch-on-board-as-charging-partner-for-europe/



Tencent and Mercedes-Benz partner to bring Need for Speed to MBUX

Connectivity (1/2)

Through it, a new open-world mobile racing game called 'Need for Speed: Assemble', will be available in Mercedes-Benz cars across China before the end of 2024. The game is currently available on compatible smartphones in the region (...)

https://telematicsnews.info/2024/04/30/tencent-and-mercedes-benz-partner-to-bring-need-for-speed-to-mbux/


Hyundai wants to revolutionize car services

The Korean automaker's European division launches Connected Mobility. Hyundai Connected Mobility is a strategic response to our customers' growing demand for more connected, accessible and personalized services (...)

https://it.motor1.com/news/718740/hyundai-connected-mobility-servizi-auto/

VinFast launches Sony's incar entertainment service on its flagship EV VinFast Auto has announced that RIDEVU, Sony's new online in-vehicle entertainment service, will launch first on its US-spec VF 8 EV. The service itself will be available at no additional charge within the OEM's premium VF Connect Prime package (...)

https://telematicsnews.info/2024/05/10/vinfast-launches-sonys-in-car-entertainment-service-on-its-flagship-ev/



Yunex Traffic to reveal new sustainable Actis traffic signal range at Traffex

Connectivity (2/2)

With the widest end-to-end portfolio of intelligent traffic solutions, the company will be demonstrating how its intelligent mobility solutions have been developed to help make every journey safer, greener, and less congested (...)

https://www.automotiveworld.com/news-releases/yunex-traffic-to-reveal-new-sustainable-actis-traffic-signal-range-at-traffex/

Google updates Android incar experiences with new apps and features Google has announced a range of new apps and features set to be delivered across vehicles equipped with Android Auto and Android Automotive OS, while launching a new program to expand the ecosystem of apps available across both of these platforms (...)

https://telematicsnews.info/2024/05/15/google-updates-android-in-car-experiences-with-new-apps-and-features/




Mobility Services

Autonomous vehicle: Renault Group to soon launch an ambitious level 4 offer for public transportation

Renault Group has chosen to approach the autonomous vehicle strategy in the years to come by separating expectations for individual vehicles from the needs of public transportation (...)

https://www.automotiveworld.com/news-releases/autonomous-vehicle-renault-group-to-soon-launch-an-ambitious-level-4-offer-for-public-transportation/



Sustainability (1/2)

Daimler Truck North America expands electric vehicle use for logistics decarbonization Daimler Truck North America aims to achieve carbon neutrality for all new products and services from direct suppliers in Europe, the United States, and Japan by 2039 (...)

 $\underline{https://www.automotiveworld.com/news-releases/daimler-truck-north-america-expands-electric-vehicle-use-for-logistics-decarbonization/$ 

Toyota and Argonne National Laboratory investigate recycling of lithium-ion batteries The collaborative project with Argonne is part of Toyota's pursuit of designing a closed-loop battery ecosystem aimed at maximizing sustainability. In 2015, Toyota announced the Environmental Challenge 2050, a set of goals to achieve carbon neutrality (...)

https://www.automotiveworld.com/news-releases/toyota-and-argonne-national-laboratory-investigate-recycling-of-lithium-ionbatteries/

BT Group powers up first EV charger transformed from a green cabinet, available to the public free of charge as part of nationwide pilot The charger, which is powered by a BT Group owned cabinet traditionally used to store broadband and phone cabling, forms part of a nationwide pilot by the business' start-up incubation hub, designed to address the shortfall in public EV charging infrastructure (...)

https://www.automotiveworld.com/news-releases/bt-group-powers-up-first-ev-charger-transformed-from-a-green-cabinet-available-to-the-public-free-of-charge-as-part-of-nationwide-pilot/



Sustainability (2/2)

Mercedes-AMG PETRONAS F1 Team targets 100% biofuel logistics for 2024 European season Working together with PETRONAS, we plan to build on our 67% emissions saving achieved in the 2023 European season by extending the use of biofuels across the generators which power our trackside hospitality and engineering units (...)

https://www.automotiveworld.com/news-releases/mercedes-amg-petronas-f1-team-targets-100-biofuel-logistics-for-2024european-season/

Bosch Ventures amplifies commitment to cleantech with two battery recycling investments Bosch Ventures, the corporate venture capital unit of the Bosch Group, announces two significant investments in the battery recycling sector within a week, marking a significant step towards sustainable technology development (...)

https://www.automotiveworld.com/news-releases/bosch-ventures-amplifies-commitment-to-cleantech-with-two-batteryrecycling-investments/

Mercedes-Benz aims to drive circularity through "urban mining" Mercedes-Benz is aiming to substantially advance its circularity strategy in relation to end-of-life vehicles. The MoU relates to the recovery of secondary materials through so-called "urban mining" (...)

https://www.automotiveworld.com/news-releases/mercedes-benz-aims-to-drivecircularity-through-urban-mining/



#### Thank you.

Andrea Ingallinera Partner andrea.ingallinera@bip-group.com cell. +39 335 684 2775

Gerardo Ferracane Partner gerardo.ferracane@bip-group.com cell. +39 334 664 4504

#### **Business Integration Partners S.p.A.**

Piazza San Babila 5 20122 Milano www.bipconsulting.com

#### HERE TO DARE

Fabrizio Arena Partner

fabrizio.arena@bip-group.com cell. +39 335 123 2387

Massimiliano Tortorella Sr. Director massimiliano.tortorella@bip-group.com cell. +39 334 620 9636





